

@spcl eth

### **TORSTEN HOEFLER**

# **Performance Reproducibility in HPC and Deep Learning**

Numerical Reproducibility at Exascale Workshop (NRE2019), ISC'19, Frankfurt, Germany

WITH CONTRIBUTIONS FROM ROBERTO BELLI, TAL BEN-NUN, DAN ALISTARH, YOSUKE OYAMA, CEDRIC RENGGLI, AND OTHERS AT SPCL AND IST AUSTRIA

# EuroMPI '19 September 10-13, 2019 Zurich, Switzerland



USE THESE

WORDS WITH

DISCRETION

# **Disclaimer(s)**

- This is an experience talk (paper published at SC 15 State of the Practice)!
  - Explained in SC15 FAQ:

"generalizable insights as gained from experiences with particular HPC machines/operations/applications/benchmarks, overall analysis of the status quo of a particular metric of the entire field or historical reviews of the progress of the field."

Don't expect novel insights

Given the papers I read, much of what I say may be new for many

- My musings shall not offend anybody
  - Everything is (now) anonymized
- Criticism may be rhetorically exaggerated
  - Watch for tropes!
- This talk should be entertaining!



#### OPINIO

#### PNAS, Feb. 2015

"In the good old days physicists repeated each other's experiments, just to be sure. Today they stick to FORTRAN, so that they can share each other's programs, bugs included." – Edsger Dijkstra (1930-2002), Dutch computer scientist, Turing Award 1972

been some very public failings of reproducibility across a range of disciplines from cancer genomics (3) to economics (4), and the data for many publications have not been made publicly available, raising doubts about the quality of data analyses. Popular press articles have raised questions about the reproducibility of all scientific research (5), and the US Congress has convened hearings focused on the transparency of scientific research (6). The result is that much of the Unfortunately, the mere reproducibility of computational results is insufficient to address the replication crisis because even a reproducible analysis can suffer from many problems—confounding from omitted variables, poor study design, missing data—that threaten the validity and useful interpretation of the results. Although improving the reproducibility of research may increase the rate at which flawed analyses are uncovered, as recent high-profile examples have demonstrated (4), it does not change the fact that

**VIC** Jeffrey T <sup>a</sup>Associate

Reproduci results—ar experime result—ar of success findings

are the printary means by which scientific evidence accumulates for or against a hypothesis. Yet, of late, there has been a crisis of confidence among researchers worried about the rate at which studies are either

ion. Repro

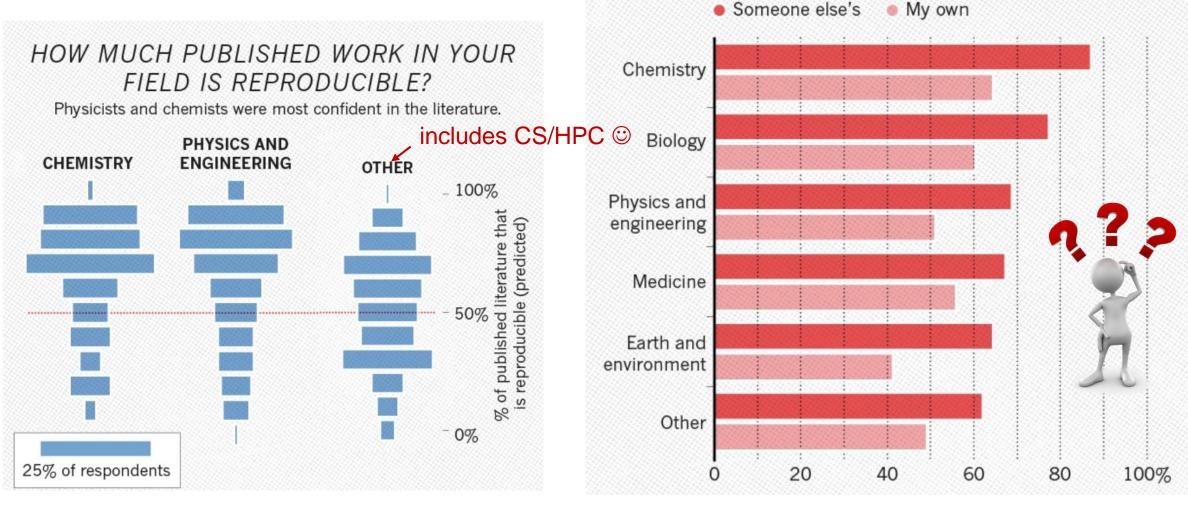


# **Reproducibility and replicability?**

- Reproducibility get the exact results
- Replicability repeat the effect/insight

#### Nature, May 2016 HAVE YOU FAILED TO REPRODUCE AN EXPERIMENT?

#### Most scientists have experienced failure to reproduce results.

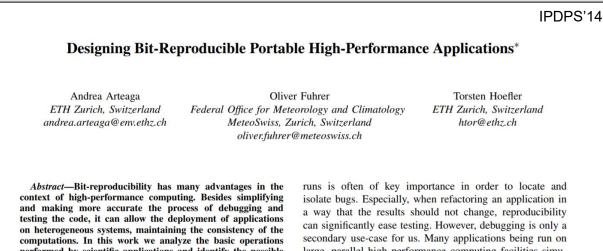




Notebook

Single-threaded, if you don't care much about performance

Gets a bit more complex when you share parallel codes (IEEE 754 is not associative)



performed by scientific applications and identify the possible sources of non-reproducibility. In particular, we consider the tasks of evaluating transcendental functions and performing reductions using non-associative operators. We present a set of techniques to achieve reproducibility and we propose imlarge, parallel high performance computing facilities simulate the behavior of complex and highly non-linear systems. Prominent examples can be found in molecular dynamics or weather and climate simulation. For example, for weather

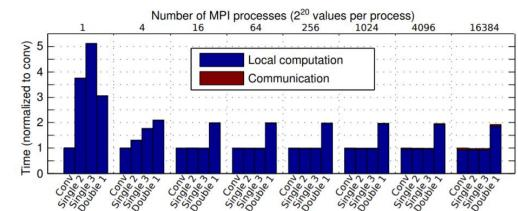


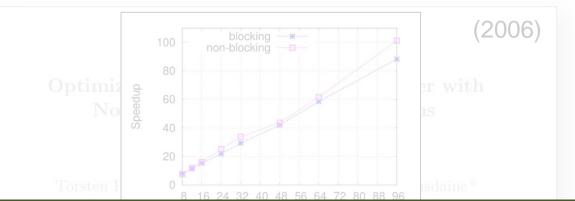
Figure 8. Performance comparison of conventional reduction performed with MKL (Conv), single-sweep reduction with two levels (Single2), with three levels (Single3) and double-sweep reduction with 1 level (Double 1) on varying number of processes, each owning  $2^{20}$  double-precision values,

spcl.inf.ethz.ch

@spcl eth



# But what if performance is your science result?



Original findings:

- If carefully tuned, NBC speed up a 3D solver Full code published
- 800<sup>3</sup> domain 4 GB (distributed) array

# Reproducing performance results is hard! Is it even possible?



 9 years later: attempt to reproduce ©! System A: 28 quad-core nodes, Xeon E5520 System B: 4 nodes, dual Opteron 6274

"Neither the experiment in A nor the one in B could reproduce the results presented in the original paper, where the usage of the NBC library resulted in a performance gain for practically all node counts, reaching a superlinear speedup for 96 cores (explained as being due to cache effects in the inner part of the matrix vector product)."



# My own replication result

#### Characterizing the Influence of System Noise on Large-Scale Applications by Simulation

Torsten Hoefler University of Illinois at Urbana-Champaign Urbana IL 61801, USA htor@illinois.edu Timo Schneider and Andrew Lumsdaine Indiana University Bloomington IN 47405, USA {timoschn,lums}@cs.indiana.edu



## Replicating performance results is possible but rare! Make it the default?

structure of the noise. Simulations with different network speeds show that a 10x faster network does not improve application scalability. We quantify noise and conclude that our tools can be utilized to tune the noise signatures of a specific system.

#### I. MOTIVATION AND BACKGROUND

The performance impact of operating system and architectural overheads (*system noise*) at massive scale is increasingly of concern. Even small local delays on compute nodes, which can be caused by interrupts, operating system daemons, or even cache or page misses, can affect global application performance significantly [1]. Such local delays often cause less than 1% overhead per process but severe performance losses can occur if noise is propagated (*amplified*) through communication or global synchronization. Previous analyses generally assume that the performance impact of system noise grows at scale and Tsafrir et al. [2] even suggest that the a pattern similar to the dissemination pattern. We use LogGP parameters from BlueGene/P running CNL because we do not have access to a BlueGene/L. Thus, we expect the impact to be slightly lower, but asymptotically similar. Like Beckman et al., we used unsynchronized noise with a fixed frequency of 1,000,100, and 10 Hz causing detours of 16, 50, 100, and

"[...] a collective communication call may, or may not, have the effect of synchronizing all calling processes. This statement excludes, of course, the barrier function." This invalidates all simple models in use today. The synchronization properties of an application depend on the collective algorithm, point-topoint messaging, and the system's network parameters.

We chose a simulation approach similar to Sottile et al.'s [8] and improve it by using noise traces from existing systems combined with detailed simulation and extrapolation of collec-

# as well as Beckman et al. both two years earlier on different machines

roodito nonn ronona, Dhagoo, Dhghtmon







# HPC Performance reproducibility – don't even try?

- Reproducibility get the exact results
- Replicability repeat the offect/insight

#### HOW MUCH PUBLISHED WORK IN YOUR

**Small Quiz** 

Raise your hand if you believe one can reproduce any Gordon Bell finalist from before 2013!



**Interpretability:** We call an experiment interpretable if it provides enough information to allow scientists to understand the experiment, draw own conclusions, assess their certainty, and possibly generalize results.


25% of respondents

# How does Garth measure and report performance?

- We are all interested in High Performance Computing
  - We (want to) see it as a science reproducing experiments is a major pillar of the scientific method
- When measuring performance, important questions are
  - "How many iterations do I have to run per measurement?"
  - "How many measurements should I run?"
  - "Once I have all data, how do I summarize it into a single number?"
  - "How do I compare the performance of different systems?"
  - "How do I measure time in a parallel system?"

• ...

- How are they answered in the field today?
  - Let me start with a little anecdote  $\dots$  a reaction to this paper  $\odot$





#### spcl.inf.ethz.ch

# State of the Practice in HPC

- Stratified random sample of three top-conferences over four years
  - HPDC, PPoPP, SC (years: 2011, 2012, 2013, 2014)
  - 10 random papers from each (10-50% of population)
  - 120 total papers, 20% (25) did not report performance (were excluded)



Main results:				Tot ✓
	2011 2012 2013 2014 aile about the bardware b	ut fail to describe the softw	2011 2012 2013 2014	
Processor Model / Accelerator		out fail to describe the softw	are environment.	
Important details for rep	producibility missing			
2. The average paper's re	esults are hard to interpre	t and easy to question		
Measurements and data	a not well explained	···· · · · · · · · · · · · · · · · · ·		
<ol><li>No statistically signification</li></ol>	ant evidence for improven	nent over the years $oldsymbol{eta}$		
Our main thesis:				
		e to reproduce! Thus, we e experiment, draw own o		(30/95) (7/95)
Data Analycertainty, and possibly g	eneralize results.			

This is especially important for HPC conferences and activities such as the Gordon Bell award!



# Well, we all know this - but do we really know how to fix it?





# This is not new – meet Eddie!

# Our constructive approach: provide a set of (12) rules

- Performance Results on Parallel Computers
- Attempt to emphasize interpretability of performance experiments
- The set is not complete
  - And probably never will be
  - Intended to serve as a solid start
  - Call to the community to extend it



- I will illustrate the 12 rules now
  - Using real-world examples All anonymized!
  - Garth and Eddie will represent the bad/good scientist

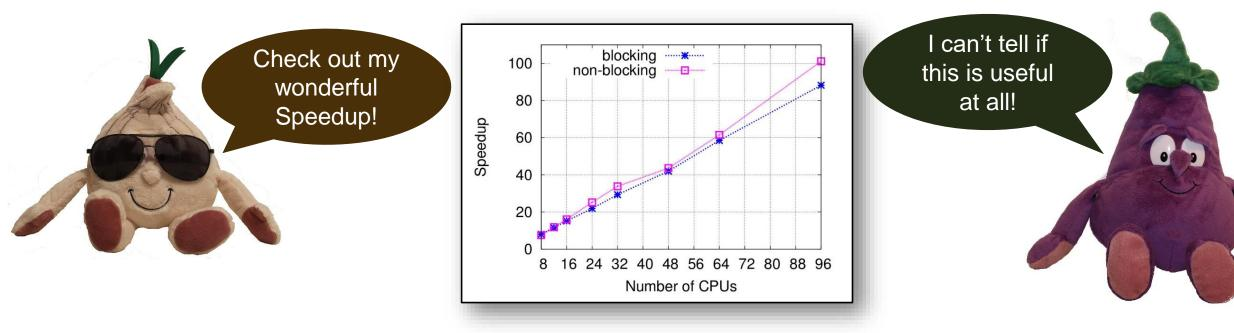
<sup>(1)</sup>Department for Computer Science <sup>(2)</sup>Erlangen Regional Computing Center Friedrich-Alexander-Universität Erlangen-N



res, this is a garlic press!



# The most common issue: speedup plots



#### Most common and oldest-known issue

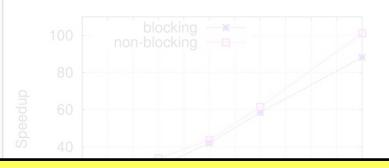
- First seen 1988 also included in Bailey's 12 ways
- 39 papers reported speedups
   15 (38%) did not specify the base-performance Ø
- Recently rediscovered in the "big data" universe

A. Rowstron et al.: Nobody ever got fired for using Hadoop on a cluster, HotCDP 2012

F. McSherry et al.: Scalability! but at what cost?, HotOS 2015



# The most common issue: speedup plots



**Rule 1**: When publishing parallel speedup, report if the base case is a single parallel process or best serial execution, as well as the absolute execution performance of the base case.

#### Most comm

- A simple generalization of this rule implies that one should never report ratios without absolute values.

# The simplest networking question: ping pong latency!

I he latency of Piz Dora is How did you aet to this?

**Rule 5**: Report if the measurement values are deterministic. For nondeterministic data, report confidence intervals of the measurement.

- Most papers report nondeterministic measurement results
  - Only 15 mention some measure of variance
  - Only two (!) report confidence intervals
- Cls allow us to compute the number of required measurements!
- Can be very simple, e.g., single sentence in evaluation:

"We collected measurements until the 99% confidence interval was within 5% of our reported means."

## Thou shalt not trust your average textbook!

The confidence interval is 1.765us to 1.775us

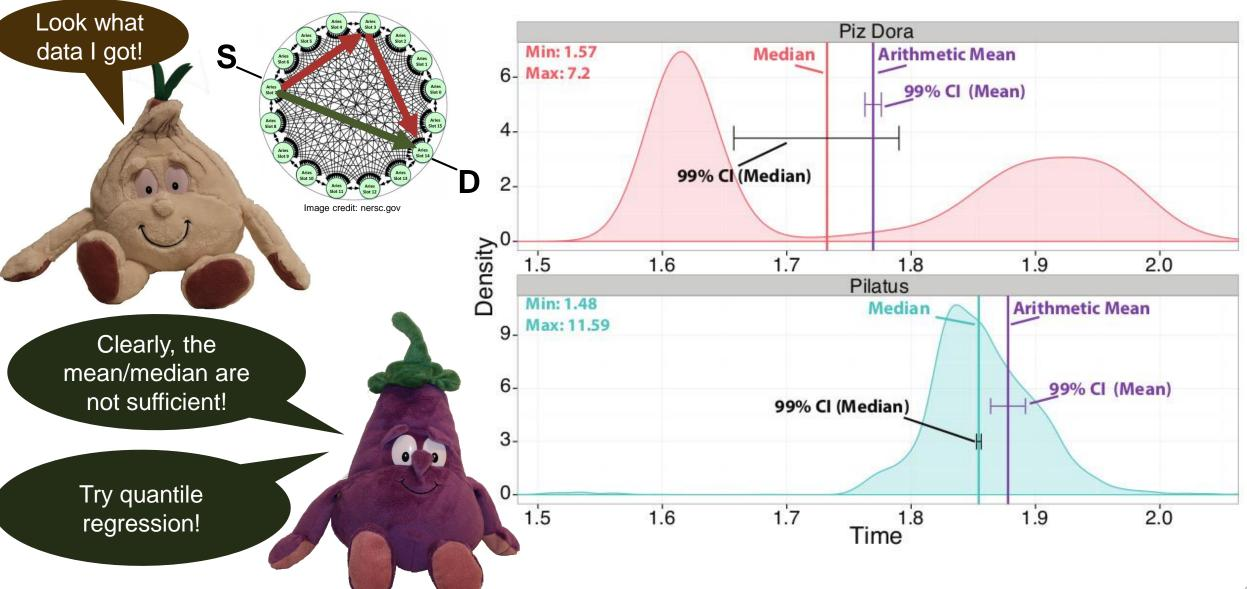
**Rule 6**: Do not assume normality of collected data (e.g., based on the number of samples) without diagnostic checking.

- Most events will slow down performance
  - Heavy right-tailed distributions
- The Central Limit Theorem only applies asymptotically
  - Some papers/textbook mention "30-40 samples", don't trust them! hormal at all The real
- Two papers used CIs around the mean without testing for normality

Can we test for normality?



## Thou shalt not trust your system!



Carlo and



# **Quantile Regression**

Wow, so Pilatus is better for (worstcase) latency-critical workloads even though Dora is expected to be faster

**Rule 8**: Carefully investigate if measures of central tendency such as mean or median are useful to report. Some problems, such as worst-case latency, may require other percentiles. Pilatus (difference to Piz Dora) Check Oliveira et al. "Why you should care about quantile regression". SIGARCH **Computer Architecture News**, 2013.



TH, Belli: Scientific Benchmarking of Parallel Computing Systems, IEEE/ACM SC15



# Wrapping up the 12 rules ...

#### 991 – the classic!

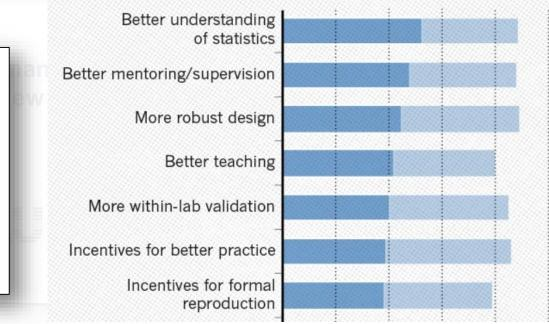
- Attempt to emphasize interpretability of performance experiments
  - Teach some basic statistics
- The set of 12 rules is not complete
  - And probably never will be
  - Intended to serve as a solid start
  - Call to the community to extend it

#### Nature, 2016

#### WHAT FACTORS COULD BOOST REPRODUCIBILITY?

Respondents were positive about most proposed improvements but emphasized training in particular.

#### Very likely Likely



#### Scientific Benchmarking of Parallel Computing Systems

Twelve ways to tell the masses when reporting performance results

Torsten Hoefler Dept. of Computer Science ETH Zurich Zurich, Switzerland htor@inf.ethz.ch Roberto Belli Dept. of Computer Science ETH Zurich Zurich, Switzerland bellir@inf.ethz.ch

#### ABSTRACT

Measuring and reporting performance of parallel computers constitutes the basis for scientific advancement of high-performance Reproducing experiments is one of the main principles of the scientific method. It is well known that the performance of a computer program depends on the application, the input, the compiler, the

TH, Belli: Scientific Benchmarking of Parallel Computing Systems, IEEE/ACM SC15

#### **ETH** zürich



Twelve ways to fool the masses when reporting performance of deep learning workloads

💄 blog 📂 Uncategorized






- Tradeoffs between those two
  - Very foreign for HPC people we always operated in double precision Mostly out of fear of rounding issues

- Deep learning shows how little accuracy one can get away with
  - Well, examples are drawn randomly from some distribution we don't know …
  - Usually, noise is quite high …
  - So the computation doesn't need to be higher precision than that noise
     Pretty obvious! In fact, it's similar in scientific computing but in tighter bounds and not as well known

- But we HPC folks like flop/s! Or maybe now just ops or even aiops? Whatever, fast compute!
  - A humorous guide to **floptimization**
  - Twelve rules to help present your (not so great?) results in a much better light




spcl.inf.ethz.ch





#### Tesla K20 in 2018!?

Even though the older machines would win the beauty contest!



VS.




spcl.inf.ethz.ch



# 6) Do not consider I/O!

Reading the data? Nah, make sure it's staged in memory when the benchmark starts!





# 9) Train on (unreasonably) large inputs!

The pinnacle of floptimization! Very hard to catch.

But Dr. Catlock Holmes below can catch it.



VS.


Low-resolution cat (244x244 – 1 Gflop/example)



High-resolution cat (8kx8x – 1 Tflop/example) 40



- 12) Select carefully how to compare to the state of the art!
- Compare either time to solution or accuracy if both together don't look strong!
   There used to be conventions but let's redefine them.





# **Reproducing and Benchmarking Deep Learning**

# End result – generalization

Benchmark	Focus			Metrics							Criteria Customizability			DL Workloads						Remarks					
	Perf	Con	Acc	Tim	Cos	s Ene	Util	Mem	Tput	Brk	Sca	Com	TTA	FTA	Lat	Clo	Оре	Inf	Ops	Img	Obj	Spe	Txt	RL	
DeepBench [39]	ப	i 🌪	•	ப	×.	<b>I</b>	•	I.	•	•	•	<b>I</b>	•	•	ப	ப	•	ப	ப	•	•	•	•	•	Ops: Conv., GEMM, RNN, Allreduce
TBD [47]	ப	I.	•	•	•	•	ப	ப	ப	•	•	•	•		ப	ப	•	•	×.	ப	ப	ப	ப	ப	+GANs
Fathom [2]	ப			Ó			•	•	ப	Ò	Ò	i 🏟			ப	ப	•	ių.		ப	•	ப	ப	ப	+Auto-encoders
DAWNBench [9]	ப	Ò		ப	Ò				•	•	•		Ò		ப	•	Ô			ப		•	ப	I.	
Kaggle [21]	•	•	Ó	•	•	i 🏟						i 🏟	•	Ò	•		ப			ப	Ò	Ò	ப	Ò	Varying workloads
ImageNet [13]	i	I.	ப	i 🏚	i 🏟	I.	i 🏚					,	I.	ப			ப		i	ப	ப		•		
MLPerf [30]	Ċ	Ċ	ப	Ó	Ó	Ċ			ų.				Ó	ப	ò	Ò	ப	•		ப	ப	Ó	Ċ	Ò	
Deep500	Ċ	ப	ப	ப	ப		ப		ம்	ப	ப	ம்	ப	ப	ம்	ப	ப	ம்	ப	ப					

TABLE II: An overview of available DL benchmarks, focusing on the offered functionalities. Perf: Performance, Con: Convergence, Acc: Accuracy, Tim: Time, Cos: Cost, Ene: Energy, Util: Utilization, Mem: Memory Footprint, Tput: Throughput (Samples per Second), Brk: Timing Breakdown, Sca: Strong Scaling, Com: Communication and Load Balancing, TTA: Time to Accuracy, FTA: Final Test Accuracy, Lat: Latency (Inference), Clo: Closed (Fixed) Model Contests, Ope: Open Model Contests, Inf: Fixed Infrastructure for Benchmarking, Ops: Operator Benchmarks, Img: Image Processing, Obj: Object Detection and Localization, Spe: Speech Recognition, Txt: Text Processing and Machine Translation, RL: Reinforcement Learning Problems, D: A given benchmark does offer the feature. In Planned benchmark feature. In A given benchmark does not offer the feature.

# Sample throughput



# **Existing Deep Learning Frameworks**

System	Ope	rators		Netv	vorks		Tr	rainir	ng	Dist. Training				
	Sta	Cus	Def	Eag	Com	Tra	Dat	Opt	Cus	PS	Dec	Asy	Cus	
(L) cuDNN	Ċ	-	-	-		•	-	-	-	-	-	-	-	
(L) MKL-DNN	Ċ.	-	-	-	•			-		-	•	-	-	
(F) TensorFlow [1]	Ċ	Ċ	Ċ	Ċ			Ċ	UR	Ċ	Ċ		Ô	-	
(F) Caffe, Caffe2 <sup>†</sup> [21]		-	ம	•	•	Щ.	•	UR	-	Щ.	ப	-	-	
(F) [Py]Torch <sup>†</sup> [10, 35]		ம	-	ம	•	щ,	<b>1</b>	ம	ம	•	ம	-	-	
(F) MXNet [6]	<u>ک</u>	-	Ô	•	•	4	Ċ,	UR		♪	-	⊿	-	
(F) CNTK [48]	00000000		Ô	-		-	Ċ	UR		-	Ċ	•	-	
(F) Theano [4]	Ľ,	Ċ	Ô	¢	Ċ	Ċ	-		-	-		-	-	
(F) Chainer[MN] [44]	Ľ,	Ċ	-	Ċ		-	C		C		Ċ	-	-	
(F) Darknet [38]	L)	-	Ċ,	-		-	<b>.</b>			<b>_</b>			-	
(F) DL4j [43]			<u>ு</u>			2	Ċ	UR						
(F) DSSTNE		<b>•</b>				T	7	UR	<b>.</b>	7		7	-7	
(F) PaddlePaddle	L Z	С С			2			UR				Ċ		
( <b>F</b> ) TVM [7]	U					U								
(E) Keras [8]	Ċ	-	-	-		-		UR		-		-	-	
(E) Horovod [42]	-	-	-	-	-	-	•	-	-	4	Ċ	-	-	
(E) TensorLayer [14]	C	-	•	-	•	4	•	UR	-	-		-	-	
(E) Lasagne		C	-	-	-	-	-	UR		•	-	-	-	
(E) TFLearn [11]		-	-	-		-	Ľ)	-	-	<b>.</b>	-	-	-	

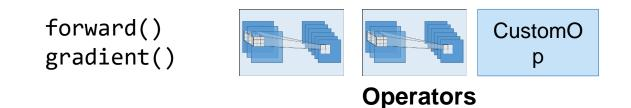
- Customizing operators relies on framework
- Network representation
- Dataset representation
- Training algorithm
- Distributed training (e.g., asynchronous SGD)





Deep learning meta-framework: a framework for frameworks to reside in

Level 0



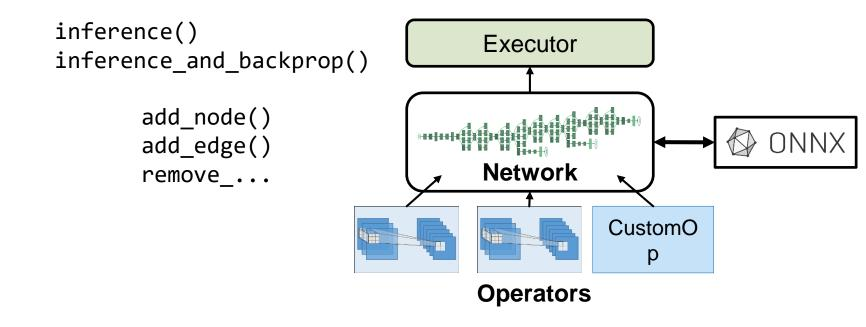




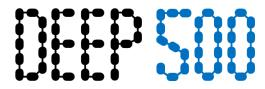
Deep learning meta-framework: a framework for frameworks to reside in

Level 0

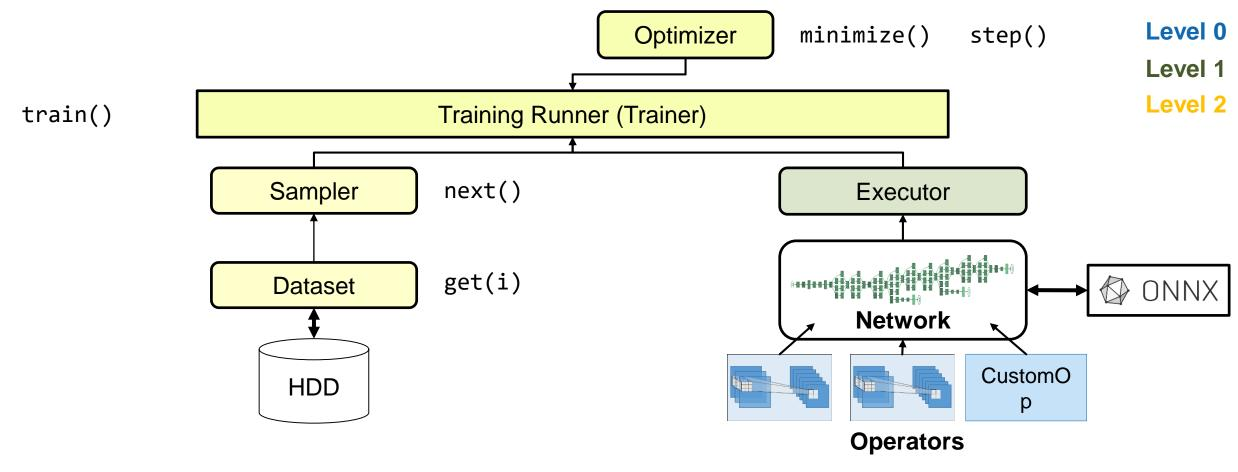
Level 1





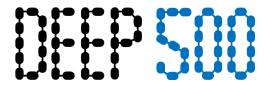


Deep learning meta-framework: a framework for frameworks to reside in



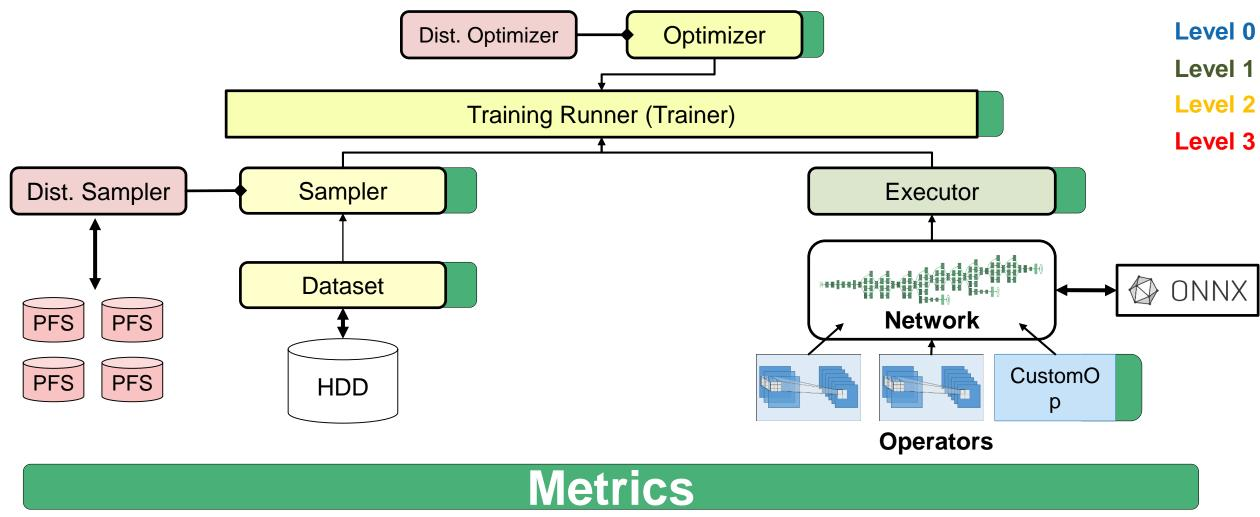
El martine com





Deep learning meta-framework: a framework for frameworks to reside in

A Strand and and





pcl.inf.ethz.cl 9 @spcl\_etl

For Benchmarking: Recipes

# Fixed definitions + mutable definitions + acceptable metric set = Recipe



## **For Benchmarking: Recipes**

# Fixed definitions + mutable definitions + acceptable metric set = Recipe

	THE A sector for sector the CTER AD detects with Dealers Ad and a sector	19	
1	""" A recipe for running the CIFAR-10 dataset with ResNet-44 and a momentum	20	# Mutable Components
2	optimizer, with metrics for final test accuracy. """	21	MUTABLE = {
3		22	'batch_size': 64,
4	import deep500 as d5	23	'executor': d5fw.from_model,
5	<pre>from recipes.recipe import run_recipe</pre>	24	<pre>'executor_kwargs': dict(device=d5.GPUDevice()),</pre>
6		25	'optimizer': d5fw.MomentumOptimizer,
7	# Using PyTorch as the framework		
8	import deep500.frameworks.pytorch as d5fw	26	'optimizer_args': (0.1, 0.9),
9		27	}
0		28	
	# Fixed Components	29	# Acceptable Metrics
	# Fixed Components	30	METRICS = [
2	FIXED = {	31	(d5.TestAccuracy(), 93.0)
3	'model': 'resnet',	32	1
4	'model_kwargs': dict(depth=44),	33	-
5	'dataset': 'cifar10',	34	
6	'train_sampler': d5.ShuffleSampler,		All serves and made to
7	'epochs': 1	35	<pre>ifname == 'main':</pre>
8	}	36	<pre>run_recipe(FIXED, MUTABLE, METRICS) or exit(1)</pre>

https://github.com/deep500/deep500/blob/master/recipes/cifar10\_resnet44.py



# For Customizing: New Operator

```
class IPowOp(CustomPythonOp):
   def init (self, power):
       super(IPowOp, self). init ()
       self.power = power
       assert int(power) == power # integral
   def forward(self, inputs):
       return inputs[0] ** self.power
   def backward(self, grads, fwd inputs, fwd outputs):
       return (grads[0] * self.power *
          (fwd inputs[0] ** (self.power - 1)))
```

```
template<typename T>
class ipowop : public deep500::CustomOperator {
protected:
    int m len;
public:
    ipowop(int len) : m len(len) {}
    virtual ~ipowop() {}
    void forward(const T *input, T *output) {
        #pragma omp parallel for
        for (int i = 0; i < m len; ++i)</pre>
            output[i] = std::pow(input[i], DPOWER);
    void backward(const T *nextop_grad,
                  const T *fwd input tensor,
                  const T *fwd output tensor,
                  T *input tensor grad) {
        #pragma omp parallel for
        for (int i = 0; i < m len; ++i) {</pre>
            input tensor grad[i] = nextop grad[i] * DPOWER *
                std::pow(fwd input tensor[i], DPOWER - 1);
};
```

#### **Python**

C++

# For Customizing: Distributed Optimization

```
class ConsistentNeighbors(DistributedOptimizer):
```

# Follows communication scheme from https://arxiv.org/pdf/1705.09056.pdf

```
def step(self, inputs):
    self.base_optimizer.new_input()
    for param in self.network.get_params():
        self.base optimizer.prepare param(param)
    output = self.executor.inference_and_backprop(inputs, self.base_optimizer.loss)
    gradients = self.network.gradient(self.base_optimizer.loss)
    for param_name, grad_name in gradients:
        param, grad = self.network.fetch_tensors([param_name, grad_name])
        grad = self.communication.reduce_from_neighbors(grad) / 3
        param = self.base_optimizer.update_rule(grad, param, param_name)
        self.network.feed tensor(param name, param)
```

return output

https://github.com/deep500/deep500/blob/master/deep500/frameworks/reference/distributed\_optimizers.py#L68

# **Conclusions and call for action**

- Performance may not be reproducible
  - At least not for many (important) results
- Interpretability fosters scientific progress
  - Enables to build on results
  - Sounds statistics is the biggest gap today

#### See the 12 rules and 12 ways as a start

- Much is implemented in LibSciBench [1]
- Deep500 [2] aims to enable reproducibility in deep learning – across frameworks
  - Call to action to community to: Define more recipies (datasets, networks, tasks) Improve implementations/techniques Implement reproducibly New (aggregate) metrics?

# [1]: <u>http://spcl.inf.ethz.ch/Research/Performance/LibLSB/</u> [2]: <u>https://www.deep500.org/</u>



spcl.inf.ethz.ch

No vegetables were harmed for creating these slides!

#### Acknowledgments

- ETH's mathematics department (home of R)
  - Hans Rudolf Künsch, Martin Maechler, and Robert Gantner
- Comments on early drafts
  - David H. Bailey, William T. Kramer, Matthias Hauswirth, Timothy Roscoe, Gustavo Alonso, Georg Hager, Jesper Träff, and Sascha Hunold
- Help with HPL run
  - Gilles Fourestier (CSCS) and Massimiliano Fatica (NVIDIA)